

2013 Budget Brief

Headquartered in Oakland, California
Operating a Regional Park System within Alameda and Contra Costa Counties

About the East Bay



Regional Park District

In the midst of a terrible financial depression, the citizens of Alameda and Contra Costa Counties realized the need to formally set aside parkland, preserving the region's natural beauty for present and future generations to enjoy. Their efforts led to the 1934 creation of the East Bay Regional Park District. Today, the East Bay Regional Park District operates 65 parks, more than 1,100 miles of trails, and covers 113,478 acres. Public open space, recreation and preservation of the region's natural and cultural resources are key elements in the quality of life for the inhabitants in Alameda and Contra Costa Counties. The philosophy established in the 1930's, to set aside and preserve parkland, continues to guide the District today and into the future.

The following vision statement articulates the guidelines, values and objectives of the District: "The East Bay Regional Park District will preserve a priceless heritage of natural and cultural resources, open space, parks and trails for the future, and will set aside park areas for the enjoyment and healthful recreation for generations to come. An environmental ethic guides us in all that we do."

The District's pursues the highest standards of public service in resource conservation, management, interpretation, public access, and recreation. The District's Master Plan provides a guide to the stewardship and development of the parks, including a careful balance between the need to protect and conserve resources, and the recreational use of parklands. The health of our community is linked to the health of our parks and open spaces; East Bay Regional Park District works to protect both.

2013 Strategic Considerations

- Expanding youth and cultural diversity outreach
- Continuing successful, conservative fiscal approach
- Scheduling facility project, utilizing 2012 Promissory Note proceeds and new Major Infrastructure
 Renovation and Replacement Fund resources
- Meeting public needs through Measure WW and CC project planning and new facility openings

Board of Directors

The East Bay Regional Park District is governed by a seven-member board of directors, who are publicly elected to serve four-year terms. Each Board Member represents a specific geographic area within the two county jurisdiction of the District. For more information about the Park District Board of Directors or the current schedule of public meetings, contact the Clerk of the Board at I-888-EBPARKS (I-888-327-2757), extension 2020, or email **APulido@ebparks.org**.

Whitney Dotson
Ward I Board Member
Treasurer of the Board
Richmond

E-mail: wdotson@ebparks.org

John Sutter
Ward 2 Board Member
President of the Board
Oakland

E-mail: jsutter@ebparks.org

Carol Severin
Ward 3 Board Member
Castro Valley

E-mail: cseverin@ebparks.org

Doug Siden Ward 4 Board Member Alameda

E-mail: dsiden@ebparks.org

Ayn Wieskamp
Ward 5 Board Member
Vice President of the Board
Livermore

E-mail: awieskamp@ebparks.org

Beverly Lane Ward 6 Board Member Danville

E-mail: blane@ebparks.org

Ted Radke
Ward 7 Board Member
Secretary of the Board
Martinez

E-mail: tradke@ebparks.org

Budget Process

The District's budget is a vital tool for establishing public policy, maintaining control over the management of resources, and implementing fiscal plans. Almost every decision, activity and program is expressed within the context of the budget. Budget planning begins with Board workshops held February through May, which address District priorities, capital finance, capital improvements, land acquisition and trail projects.

Throughout the year, the public is invited to comment on the District's long and short term plans, including the budget, via public board meetings held on the first and third Tuesday of each month. A schedule of all public hearings is posted on the District website and at District headquarters. In addition, the public can contact District staff to provide input and feedback.

This 2013 Budget Brief provides a synopsis of the 2013 District Operating and Project Budget. The complete budget documents may be viewed or downloaded at: http://www.ebparks.org/about/budget.



2013 General

To the Board of Directors:

I am pleased to submit the 2013 operating and project budgets for the East Bay Regional Park District. The annual budget process is a critical link to addressing the policies and vision of the Board of Directors and fulfilling the District's Master Plan. This 2013 budget presents a financial plan to guide our agency during the upcoming year. As a result of the Board's continuing commitment to sound fiscal management, our organization remains stable and strongly committed to fulfilling our vision and mission despite the fiscal



challenges of the past few years. After three consecutive years of budget reductions, in 2013 we are presenting a budget without cuts, and which includes critically important staffing and infrastructure increases, protection of key resources, and fulfillment of ongoing obligations for park improvements.

2013 Budget Highlights

The District's 2013 operating and project budget of \$206 million is balanced, when taking into account planned use of fund balances in the debt service and project fund budgets. The 2013 budget includes funding for 727.7 full time equivalent (FTE) staff positions, which is a net increase of 6.4 FTEs over the prior year.

The General Fund budget totals \$108 million (including transfers out), with 2013 being the first year since 2010 that the General Fund has not budgeted the use of fund balance as a resource. 2013 General Fund revenues are budgeted to exceed appropriations by \$220,780.

Summary of Financial Trend Information

Trends (in millions)	2009 Actual		2010 Actual	2011 Actual	2012 Budget	2013 Budget	
District Resources*	\$ 259	**	\$ 167	\$ 163	\$ 130	\$ 134	
District Uses*	\$ 166		\$ 194	\$ 195	\$ 171	\$ 166	٨
General Fund Appropriations/Expenditures	\$ 102		\$ 97	\$ 102	\$ 106	\$ 108	
Project Appropriations/Expenditures #	\$ 30		\$ 47	\$ 43	\$ 15	\$ 17	
FTE (Permanent and Temporary)	744		706	706	721	728	
* excludes transfer in/out and intra-District charges and rela							
** includes debt issuance proceeds							
^ includes use of bond proceeds received in prior years							
# excludes transfers in/out							

Manager's Message

2013 Major Initiatives and Challenges

- Providing thoughtful leadership and balanced allocation of resources to concurrently allow for: the
 continuation of existing public services; the recovery of services reduced since 2008; the replacement
 of aging infrastructure; and modest new growth in public parks, facilities and programs-
- Honoring and continuing to implement the projects funded in the voter-approved Measures WW and CC, providing future parks and facilities to meet the needs of the District's growing population.
- Successfully concluding 2013 AFSCME contract negotiations
- · Addressing continuing staff retirements, transitions, new staff selection and training
- Accommodating new state and federal statutes and mandates related to employee pensions, fiscal
 policies, environmental regulation, climate change and others matters as they arise.

The District's long-term, entity-wide, strategic goals are included in the District's Master Plan update, which will be completed the beginning of 2013. The following issues are priorities being addressed in the update:

- Providing a variety of "trails for all"
- Leading the movement for Healthy Parks Healthy People
- Affirming the role and identity of the Regional Parks
- · Balancing funding priorities, meeting expectations and sound fiscal practices
- Support the shift to "green" communities
- Developing productive partnerships
- Responding to changes in demographics
- Creating conservation and management standards for cultural and historic resources...

The 2013 Budget Brief summarizes information which is available in detail in the District's 2013 Adopted Operation and Projects Budgets, which are available on our website at www.ebparks.org.

Respectfully Submitted,

Robert E. Doyle General Manager

2013 Budget

	<u> </u>	ENERAL FUND	SPE	CIAL REVENUE FUNDS	DEE	BT SERVICE FUNDS
RESOURCES						
Revenues:						
Taxes & Assessments	\$	96,460,000	\$	7,848,600	\$	16,030,000
Charges for Services		8,182,900		50,000		-
Property Usage		1,896,600		549,800		-
Investment Earnings		900,000		94,000		9,400
Inter-agency Agreements		244,400		-		
Miscellaneous		513,000		27,000		-
Total Revenues		108,196,900		8,569,400		16,039,400
Other Resources:						
Transfers In		459,400		17,267,780		1,435,520
TOTAL RESOURCES	\$	108,656,300	\$	25,837,180	\$	17,474,920
USES						
Expenditures:						
Personnel Costs	\$	75,814,240	\$	4,357,980	\$	-
Supplies		7,351,100		221,880		_
Services		13,404,750		485,070		16,000
Capital Outlay		374,000		<u>-</u>		<u>-</u>
Inter-agency Agreements		200,000		17,100,000		-
Debt Service		· <u>-</u>		_		19,903,590
Intra-District Charges		4,753,890		115,000		<u>.</u>
Total Expenditures		101,897,980		22,279,930		19,919,590
Other Uses:						
Transfers Out		6,537,540		3,693,530		-
TOTAL USES		108,435,520		25,973,460		19,919,590
Change in Fund Balance /Net Assets		220,780		(136,280)		(2,444,670)
TOTAL	\$	108,656,300	\$	25,837,180	\$	17,474,920

General Fund-operating resources and activities not required to be accounted for in another type of fund Special revenue funds-resources which are legally restricted for specific uses

Debt service funds-resources accumulated to pay debt payments and related interest and principal payments

Internal service funds-charges for, and costs of services and goods provided by one part of the District to other District departments

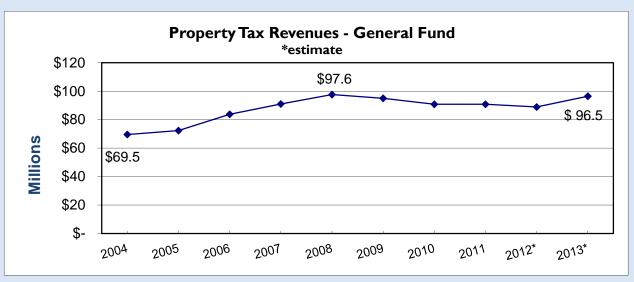
Permanent funds-segregation of permanent endowments

Project funds-capital and other project expenditures and related funding, including unspent bond proceeds

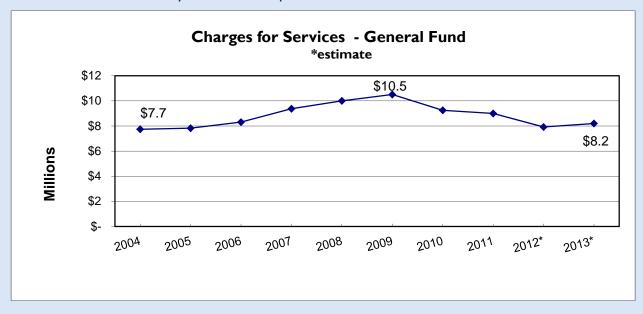
at a Glance

				2013 TOTAL
INTE	RNAL SERVICE FUNDS	PERMANENT FUNDS	PROJECTS FUNDS	
\$	-	\$ -	\$ -	\$ 120,338,600
	10,457,340	-	-	18,690,240
	-	-	-	2,446,400
	255,100	37,400	320,000	1,615,900
	-	-	221,000	465,400
	110,000	-	-	650,000
	10,822,440	37,400	541,000	144,206,540
	2,000,000	-	13,723,150	34,885,850
\$	12,822,440	\$ 37,400	\$ 14,264,150	\$ 179,092,390
\$	3,870,210	\$ -	\$ 6,302,560	\$ 90,344,990
	2,000	-	146,000	7,720,980
	6,211,000	-	3,148,210	23,265,030
	138,000	-	7,394,700	7,906,700
	-	-	-	17,300,000
	-	-	-	19,903,590
	-	-	-	4,868,890
	10,221,210	-	16,991,470	171,310,180
	1,132,000	19,000	23,503,780	34,885,850
	11,353,210	19,000	40,495,250	206,196,030
	1,469,230	18,400	(26,231,100)	(27,103,640)
\$	12,822,440	\$ 37,400	\$ 14,264,150	\$ 179,092,390

Ten-Year Revenue Trends



Property tax is the General Fund's largest (89%) unrestricted revenue source. 2013 property tax revenue budget of \$96,460,000 includes secured, unsecured, supplemental, redevelopment agency pass-through, payments associated with the demise of redevelopment, penalties and other taxes, less county collection fees. The amount is based on the assessed value (AV) of real and tangible property located within the Alameda and Contra Costa Counties. A slight increase (1.7%) is projected for 2012/2013 AV. Full recovery of AV is not expected to occur until 2015/2016.

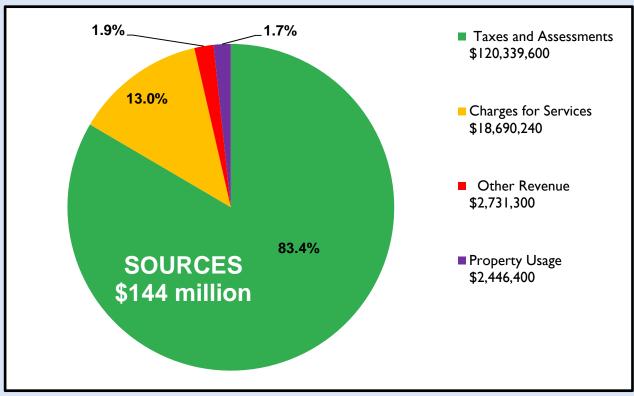


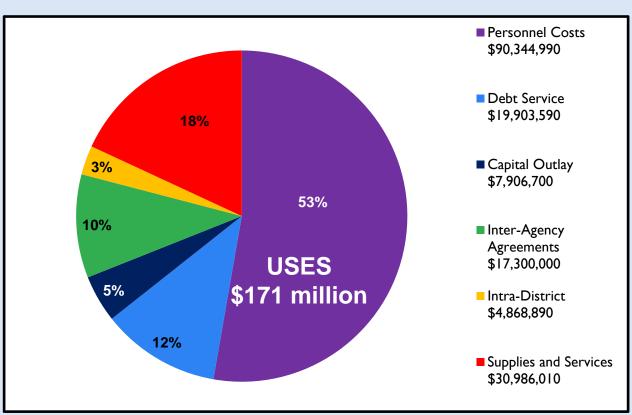
Charges for services is the second largest revenue source for the General Fund, representing 6% of total revenues. This 2013 revenue category is \$8,237,900 which includes these major revenue sources:

- parking fees (\$1.9 million),
- facility rentals (\$1.2 million),
- fishing, camping, boating fees (\$1.1 million)
- concession fees (\$1.0 million),
- public safety fees (\$1.0 million),
- other minor revenue sources (\$2.0 million).

2013 Fund Sources and Uses

The District's 2013 operating and project budgets are balanced and total \$171.3 million for all funds, including \$27.1 million use of project and debt service fund balance.





2013 FTEs/Budgets by Division

Divisions and Departments	2013 FTEs	2013 Adopted Budget		
Executive & Legislative Division				
Board of Directors (elected)	0.00	\$	370,060	
General Manager	7.00		1,975,580	
Subtotal	7.00		2,345,640	
Finance & Management Services Division				
Administration	2.00		1,211,460	
Clerk of Board	2.00		305,480	
Finance Department	19.28		2,966,420	
Grants Department	3.00		17,453,500	
Information Services Department	7.00		2,058,390	
Office Services Department	9.72		2,511,080	
Subtotal	43.00		26,506,330	
Human Resources Division	13.80		6,790,020	
Land Division				
Administration	3.50		775,610	
Environmental Review Department	4.00		1,297,950	
Interagency Planning Department	3.00		525,860	
Land Acquisition Department	5.00		7,547,260	
Trails Development Department	3.00		500,520	
Subtotal	18.50		10,647,200	
Legal Division	9.45		6,873,340	
Operations Division				
- Administration	7.00		3,112,460	
Park Operations Department	254.82		32,451,810	
Interpretive & Recreation Services Dept.	92.32		11,128,810	
Maintenance & Skilled Trades Dept.	69.90		14,444,700	
Subtotal	424.04		61,137,780	
Planning/Stewardship & Development Div	vision			
Administration	2.53		704,140	
Design & Construction Department	26.83		3,972,540	
Planning & Stewardship Department	24.12		4,948,440	
Subtotal	53.48		9,625,120	
Public Affairs Division	17.20		3,516,030	
Public Safety Division				
Administration & Support Services	28.00		6,263,530	
Fire Department	52.18		6,267,560	
Police Department	61.01		11,319,040	
Subtotal	141.19		23,850,130	
Non-Departmental	0.00		20,018,590	

2013 Projects

Projects, that will take more than one year to complete are tracked in one of two project funds. The 2013 adopted budget includes \$14,500,950 in new or additional project funding. Sources include grants from outside entities, Measure WW bond, General Fund transfers and Measure CC tax proceeds.

Annual appropriations, unspent at the end of a fiscal period remain available for use within the project budgets until the project is completed.

Here are three ongoing District projects that received additional funding in 2013:



2013 Projects



The District-wide project "Pave Roads and Trails", will begin the year with a total budget of \$4.5 million and plans to spend \$2.9 million in 2013. The District is committed to maintaining existing infrastructure even as we fund projects for new acquisitions and construction.

In Progress





2013 Budget Brief