# **BRIONES PILOT PROJECT SURVEY (5 Minute Survey)**

Thursday, November 16, 2023

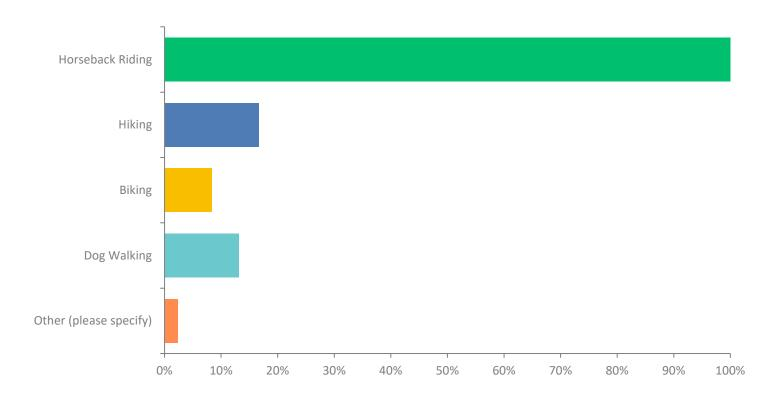
#### 681

Total Responses

Date Created: Wednesday, September 06, 2023

Complete Responses: 681

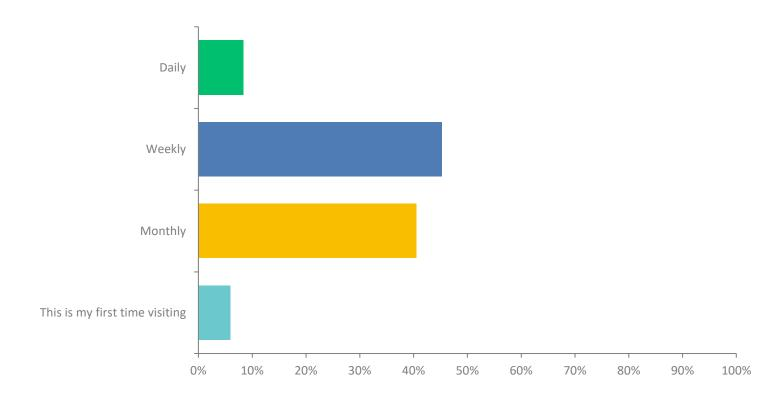
#### Q1: How do you mostly use the trails in Briones Regional Park?



#### Q1: How do you mostly use the trails in Briones Regional Park?

ANSWER CHOICES	RESPONSES	
Horseback Riding	100%	84
Hiking	16.67%	14
Biking	8.33%	7
Dog Walking	13.10%	11
Other (please specify)	2.38%	2
TOTAL		118

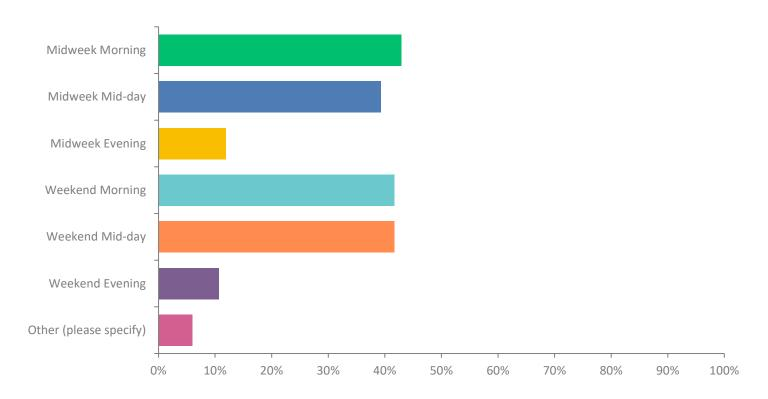
#### Q2: How often do you visit Briones Regional Park?



#### Q2: How often do you visit Briones Regional Park?

ANSWER CHOICES	RESPONSES	
Daily	8.33%	7
Weekly	45.24%	38
Monthly	40.48%	34
This is my first time visiting	5.95%	5
TOTAL		84

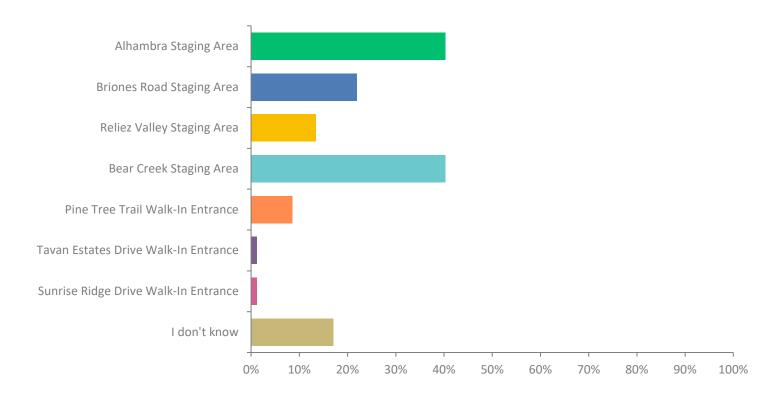
#### Q3: When do you normally visit the Park?



#### Q3: When do you normally visit the Park?

ANSWER CHOICES	RESPONSES	
Midweek Morning	42.86%	36
Midweek Mid-day	39.29%	33
Midweek Evening	11.90%	10
Weekend Morning	41.67%	35
Weekend Mid-day	41.67%	35
Weekend Evening	10.71%	9
Other (please specify)	5.95%	5
TOTAL		163

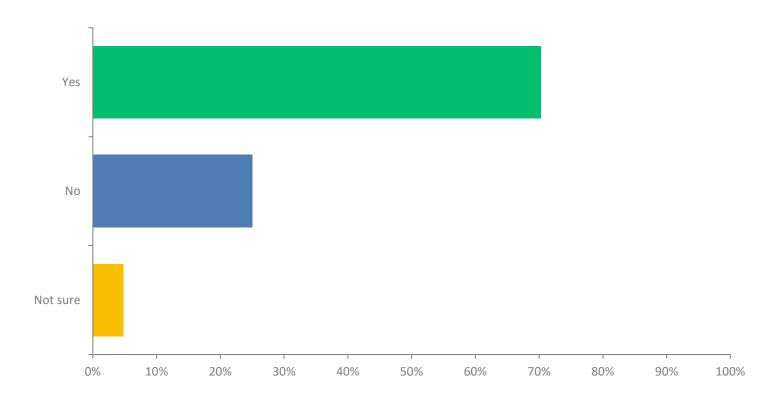
#### Q4: Where do you usually enter the Park and why?



#### Q4: Where do you usually enter the Park and why?

ANSWER CHOICES	RESPONSES	
Alhambra Staging Area	40.24%	33
Briones Road Staging Area	21.95%	18
Reliez Valley Staging Area	13.41%	11
Bear Creek Staging Area	40.24%	33
Pine Tree Trail Walk-In Entrance	8.54%	7
Tavan Estates Drive Walk-In Entrance	1.22%	1
Sunrise Ridge Drive Walk-In Entrance	1.22%	1
I don't know	17.07%	14
TOTAL		118

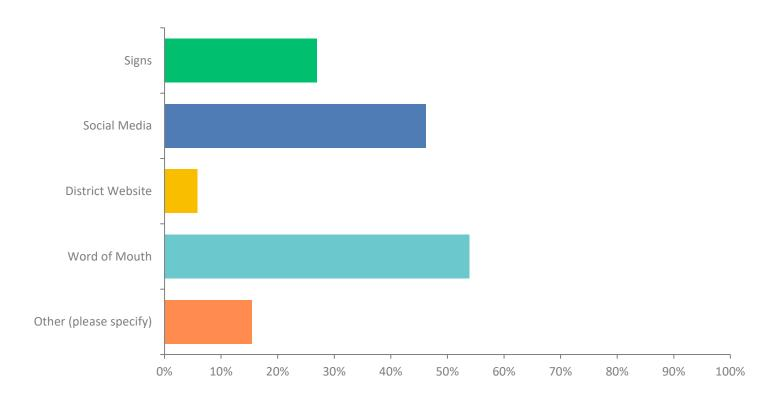
#### Q5: Are you familiar with the Briones Pilot Project?



#### Q5: Are you familiar with the Briones Pilot Project?

ANSWER CHOICES	RESPONSES	
Yes	70.24%	59
No	25.00%	21
Not sure	4.76%	4
TOTAL		84

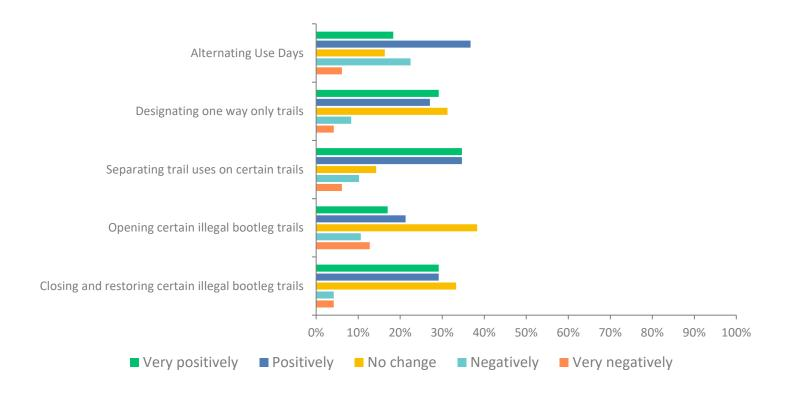
#### Q6: How did you hear about the Briones Pilot Project?



#### Q6: How did you hear about the Briones Pilot Project?

ANSWER CHOICES	RESPONSES	
Signs	26.92%	14
Social Media	46.15%	24
District Website	5.77%	3
Word of Mouth	53.85%	28
Other (please specify)	15.38%	8
TOTAL		77

### Q7: How have the following management strategies impacted recreational experience in Briones



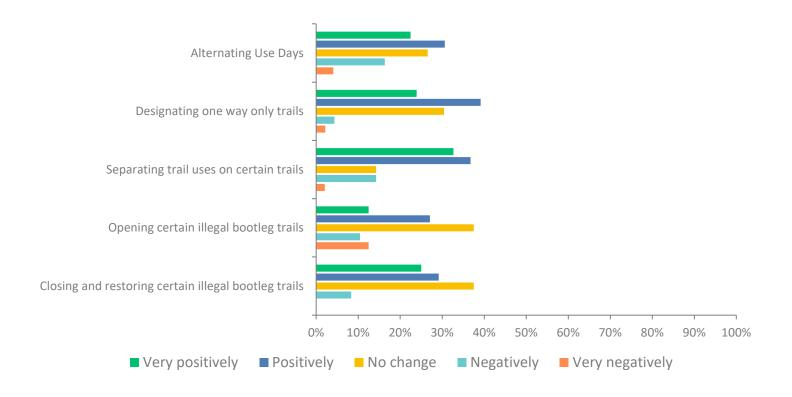
### Q7: How have the following management strategies impacted recreational experience in Briones

Answered: 49 Skipped: 35

VERY POSITIVELY	POSITIVELY	NO CHANGE	NEGATIVELY	VERY NEGATIVELY	TOTAL	WEIGHTED AVERAGE
18.37% 9	36.73% 18	16.33% 8	22.45% 11	6.12% 3	49	1
29.17% 14	27.08% 13	31.25% 15	8.33% 4	4.17% 2	48	1
34.69% 17	34.69% 17	14.29% 7	10.20% 5	6.12%	49	1
17.02% 8	21.28% 10	38.30% 18	10.64% 5	12.77% 6	47	1
29.17% 14	29.17% 14	33.33% 16	4.17%	4.17%	48	1
	POSITIVELY  18.37% 9  29.17% 14  34.69% 17  17.02% 8	POSITIVELY  18.37% 36.73% 9 18  29.17% 27.08% 14 13  34.69% 34.69% 17 17  17.02% 21.28% 8 10  29.17% 29.17%	POSITIVELY  18.37% 36.73% 16.33% 9 18 8  29.17% 27.08% 14 13 15  34.69% 17 17 7  17.02% 21.28% 8 10 18  29.17% 29.17% 29.17% 33.33%	POSITIVELY       CHANGE         18.37%       36.73%       16.33%       22.45%         9       18       8       11         29.17%       27.08%       31.25%       8.33%         14       13       15       4         34.69%       14.29%       10.20%         17       17       7       5         17.02%       21.28%       38.30%       10.64%         8       10       18       5         29.17%       29.17%       33.33%       4.17%	POSITIVELY         CHANGE         NEGATIVELY           18.37%         36.73%         16.33%         22.45%         6.12%           9         18         8         11         3           29.17%         27.08%         31.25%         8.33%         4.17%           14         13         15         4         2           34.69%         14.29%         10.20%         6.12%           17         17         7         5         3           17.02%         21.28%         38.30%         10.64%         12.77%           8         10         18         5         6           29.17%         29.17%         33.33%         4.17%         4.17%	POSITIVELY         CHANGE         NEGATIVELY           18.37%         36.73%         16.33%         22.45%         6.12%         49           9         18         8         11         3           29.17%         27.08%         31.25%         8.33%         4.17%         48           14         13         15         4         2         49           34.69%         34.69%         14.29%         10.20%         6.12%         49           17         17         7         5         3         47           8         10         18         5         6           29.17%         29.17%         33.33%         4.17%         4.17%         48

Powered by SurveyMonkey®

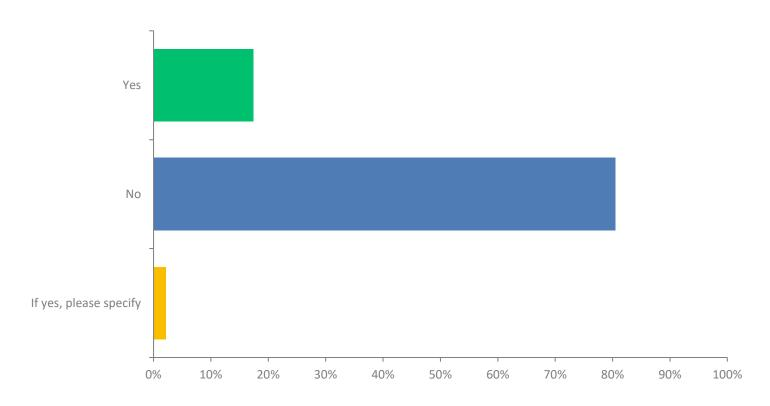
### Q8: How have the following management strategies improved trail user conflict in Briones



### Q8: How have the following management strategies improved trail user conflict in Briones

	VERY POSITIVELY	POSITIVELY	NO CHANGE	NEGATIVELY	VERY NEGATIVELY	TOTAL	WEIGHTED AVERAGE
Alternating Use Days	22.45% 11	30.61% 15	26.53% 13	16.33% 8	4.08% 2	49	1
Designating one way only trails	23.91% 11	39.13% 18	30.43% 14	4.35% 2	2.17% 1	46	1
Separating trail uses on certain trails	32.65% 16	36.73% 18	14.29% 7	14.29% 7	2.04% 1	49	1
Opening certain illegal bootleg trails	12.50% 6	27.08% 13	37.50% 18	10.42% 5	12.50% 6	48	1
Closing and restoring certain illegal bootleg trails	25.00% 12	29.17% 14	37.50% 18	8.33% 4	0%	48	1

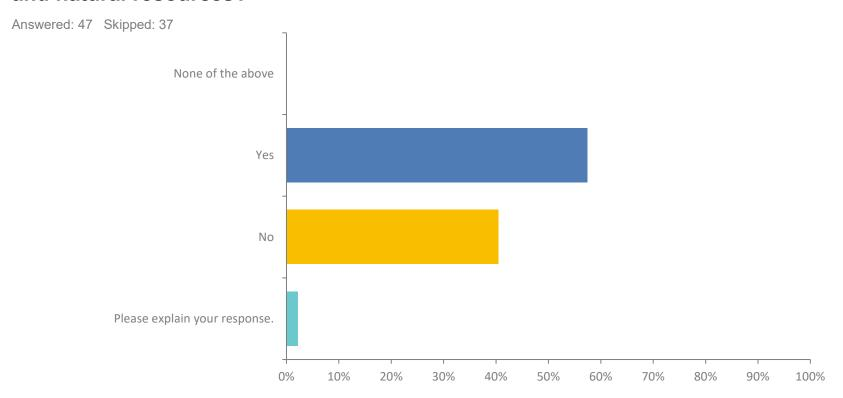
### Q9: Have you noticed any changes to habitat or wildlife in the Park as a result of the Briones Pilot Project?



### Q9: Have you noticed any changes to habitat or wildlife in the Park as a result of the Briones Pilot Project?

ANSWER CHOICES	RESPONSES	
Yes	17.39%	8
No	80.43%	37
If yes, please specify	2.17%	1
TOTAL		46

# Q10: With the current policies and trail designations, has the Park District struck a balance between providing a quality recreational experience and protecting habitat and natural resources?



## Q10: With the current policies and trail designations, has the Park District struck a balance between providing a quality recreational experience and protecting habitat and natural resources?

ANSWER CHOICES	RESPONSES	
None of the above	0%	0
Yes	57.45%	27
No	40.43%	19
Please explain your response.	2.13%	1
TOTAL		47